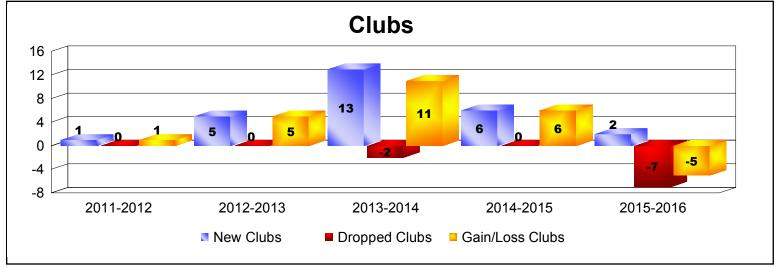
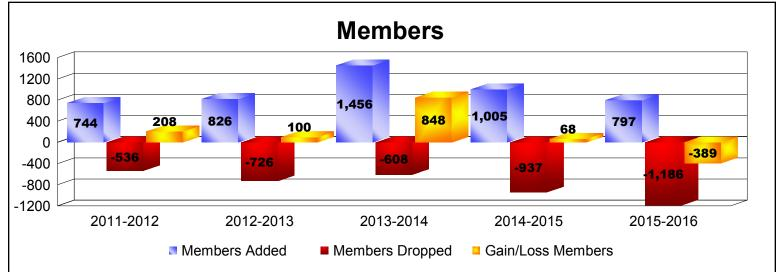
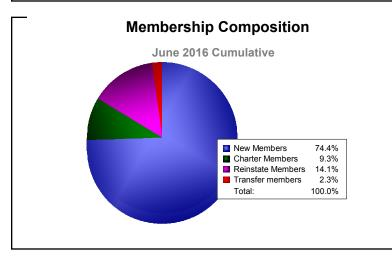
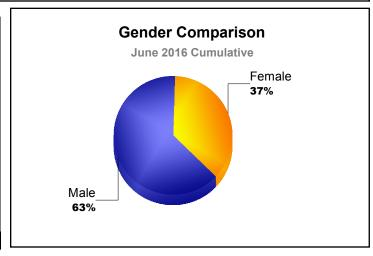
District 300A2 As of June 2016 Cumulative

Year	New Clubs	Dropped Clubs	Gain/ Loss Clubs	New Members	Charter Members	Reinstate Members	Transfer Members	Total Member Added	Total Members Dropped	Gain/ Loss Members
2011-2012	1	0	1	618	31	87	8	744	-536	208
2012-2013	5	0	5	567	163	82	14	826	-726	100
2013-2014	13	-2	11	867	534	40	15	1456	-608	848
2014-2015	6	0	6	684	237	64	20	1005	-937	68
2015-2016	2	-7	-5	593	74	112	18	797	-1186	-389
Average	5	-2	4	666	208	77	15	966	-799	167









MBR0065 Page 1 of 1 9/15/2016 10:43:07AM